

Coconut pudding was one of Oliver's favorite foods. He liked berries too!

Draw some of your favorite foods.












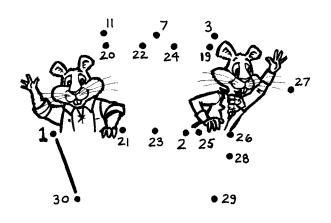




# Chapter Two

Connect the dots in order to see Charles's idea for leaving the Island.







The mice gave jobs to all the Island creatures who wanted to help. Draw a line from each one to the job(s) he could do best.



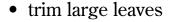
• gather bark and vines



• sew leaves together




spread slime on the gondola





• lift the balloon into the air


The Island creatures sang a song about their Island rule. Pretend your room is an island. What rule would you have?






Try this! Get a blow dryer and a small paper bag. Attach a paper clip to each side of the bag. Hold the blow dryer under the bag until it is filled with hot air. Then let it go! The bag should go high into the air,

just like the mice's balloon.

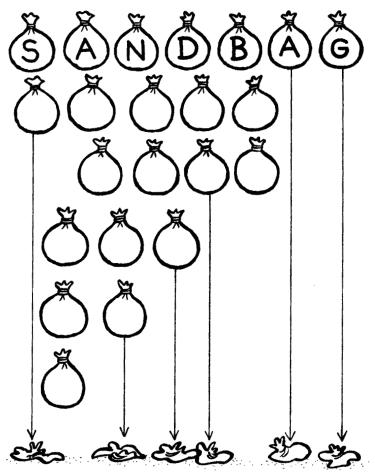








In each line below, take out the sandbag letters marked with arrows and drop them to the ground. Then rearrange the letters that are left on that line to spell a new word on the next line.



See answers, page 14.



and the tree-lined ridge.

You can make your own map of the Island's bay.

Draw the pirate ship, the stick huts, the boardwalks,




Can you remember Captain Crag's nasty plan? Sort it out! Number these sentences in order.

 The Westing Wind will signal
to the Nine Lives for help.
Then we'll blast the <i>Nine Lives</i>
from both sides at once!
First, Pip will take over the Westing Wind.
. , ,
My ship, the <i>Black Widow</i> , will sail
• • •
into the bay—behind the <i>Nine Lives</i> .
 The Westing Wind will take down its black flag.

## Chapter Eight {

Help the mice get off the boardwalks and over to the *Westing Wind*.

Draw a line to show them the way.



See answers, page 14.

## Chapter Nine {

Charles and Oliver set some booby traps for the pirates. Draw a line from the pirate to each object that was part of a trap.



See answers, page 14.

# Chapter Ten

Try this! Make your own **Ship Battle** game.

#### Get ready:

• Cut out the letter cubes on the inside back cover, then fold and tape them as shown.



• Cut out the ships on the back cover, then fold and tape them as shown.

#### Play the game:

- Roll both letter cubes. Notice the letter on top of each cube.
- "Shoot out" that letter on a ship by bending the letter back. (Shoot out only one *N*, *I*, *W*, or *E* at a time.)
- Keep rolling the cubes until one ship has no letters.
   It sinks!

*Note:* Booby traps have already knocked out the *C* on the *Black Widow*.



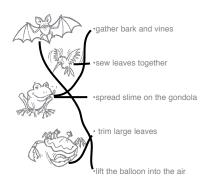







found on pages 7, 9, 10, 12

### page 3



### page 6



#### page 8



- \_\_\_\_\_ First, Pip will take over the Westing Wind.
- \_\_\_\_\_\_ My ship, the Black Widow, will sail into the bay—behind the Nine Lives.
- $\_2$  The Westing Wind will take down its black flag.

page 9



#### page 10



page 13

Bad guys: <u>11</u>

Good guys: <u>18</u>